TYPE SF SELF-FLASHING CURB

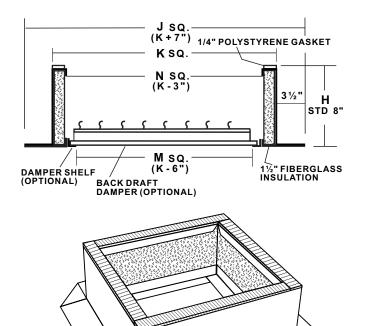
JencoFan 6393 Powers Avenue

Jacksonville, Florida 32217-2298 P: 904.731.4711 / F: 904.737.8322 www.Jencofan.com



STANDARD FEATURES

- Constructed of 18 ga. galv. steel with continuous welded seams and integral base plate for water tightness and extra strength.
- Wide base flashing to insure adequate bond to roofing surface for water tight seal to roof.
- Lined with 1-1/2" fire proof sound attenuating thermal insulation.
- Top of curb covered with 1/4" polystyrene gasket for weather seal and to reduce metal to metal conducted noise.



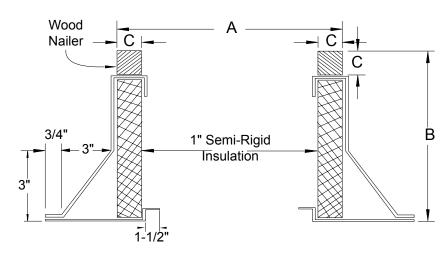
PROJECT	
LOCATION	
ARCHITECT	
ENGINEER	
CONTRACTOR	
SUBMITTED BY	
DATE	P.O. NO.

OPTIONS

- Constructed of .063" aluminum.
- Interior metal liner.
- Standard heights of 12, 14, 16, 18, 20, 24", or any special height.
- Damper shelf standard or custom size opening.
- Wide flange (6" or 8" wide).
- Backdraft damper.
- Protective or decorative coatings.
- Heavy-gauge construction.

SPECIFICATIONS AND DIMENSIONS											
REFERENCE QUANTITY GALV.			к	Ν	М	Н	OPTIONS				

INSULATED CANTED ROOF CURB



JencoFan

6393 Powers Avenue Jacksonville, Florida 32217-2298 P: 904.731.4711 / F: 904.737.8322 www.Jencofan.com



OPTIONS:

- 1. Insulation retainers solid or screen type.
- 2. Burglar bars 1/2" dia. on 6" centers.
- 3. Finishes baked or air-dried enamel or epoxy.
- 4. Heights: 8, 12, or 16".
- 5. Single pitch, double pitch or flat style.
- 6. Damper Tray.

			"A"									
FAN SIZE	CENT. SUPPLY (KSF)	CENT. SUPPLY (CSF, LSF)	CENT. SUP- PLY (SRT)	UP- BLAST ROOF (UBB, UBS, UBX, UBRD)	UPBLAST ROOF (UBSRD, UBSRD-HT, UBSRD- HT1)	UP- BLAST ROOF (TUB, TUB-HT)	HOODED ROOF (HREB-C, HRSB, HRED-C, HRSD, HRSDF, HRSDF)	PRO- PELLER ROOF (ARE/ ARS)	"B" CURB HEIGHT	"C" WOOD NAILER	GAUG- ES	WT.
9	22-3/4	22-3/4	-	-	-	-	-	-				34
10	26-1/2	26-1/2	14-3/4	-	-	-	-	18-1/2				36
12	30-1/2	26-1/2	-	-	-	-	-	22-1/2				36
15	30-1/2	30-1/2	-	-	-	-	-	-				36
16	-	-	-	-	-	-	-	26-1/2				36
18	34-5/8	34-5/8	-	-	-	-	-	-				40
20	49	49	-	-	-	-	-	30-1/2	12"	1-1/2"	18	58
24	-	-	-	31	28-1/2	33-1/4	33-1/4	-	STD	Sq	10	39
30	-	-	-	37	34-1/2	39-1/4	39-1/4	-				46
36	-	-	-	43	40-1/2	45-1/4	45-1/4	-				54
42	-	-	-	49	46-1/2	51-1/4	51-1/4	-				61
48	-	-	-	55	52-1/2	57-1/4	57-1/4	-				68
54	-	-	-	61	58-1/2	63-1/4	63-1/4	-				75
60	-	-	-	67	64-1/2	69-1/4	69-1/4	-				82

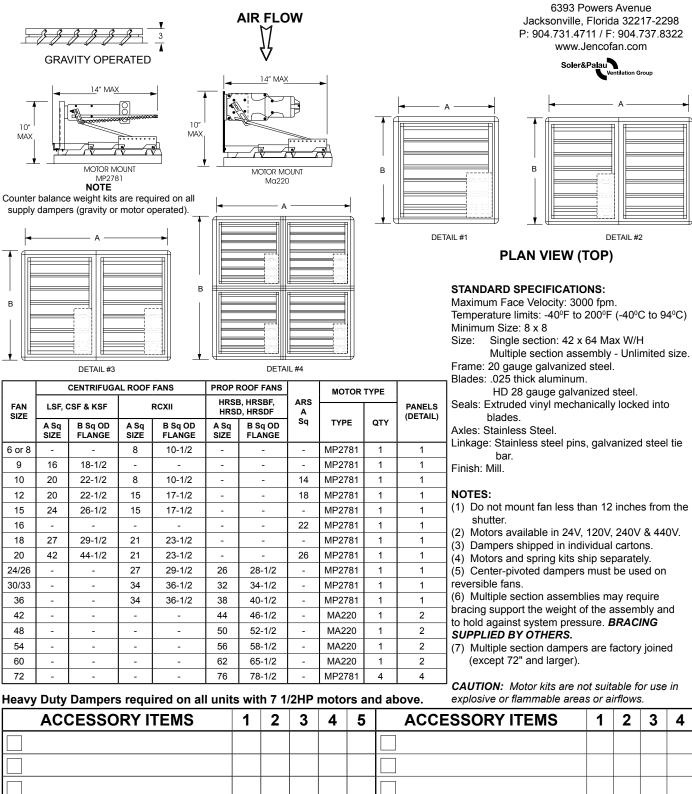
1. Standard construction is shown. If special construction is required, note changes below and highlight.

2. G-90 galvanized welded steel construction.

ACCESSORY ITEMS	1	2	3	4	5	ACCESSORY ITEMS	1	2	3	4	5
Project: Submitted:											

Project:	Submitted:
Customer:	Approved:
Location:	

BACKDRAFT DAMPERS FOR ROOF MOUNTED SUPPLY FANS



Project:	Submitted:		
Project: Customer:	Approved:		
Location:			

5

IcnF